Timing It Right

With help from a local design expert, a Manhattan Beach couple creates a light-and-airy retreat with layers of pattern and pops of color.

WRITTEN BY JENNIE NUNN
PHOTOGRAPHED BY KRISTIN ANDERSON



hen it came to finding their home in the Tree Section in Manhattan Beach, Judy and Stephen Bay were literally in the wrong place at the right time. "We went to the wrong house on the day of the showing, and it wasn't originally the house we wanted to see," explains Judy of the fortuitous mishap. "We asked to see a different house, but our broker found this house and we fell in love with it."

"It had a really, really nice feel to it," adds Stephen of the 5-bedroom, 4½-bath residence on a 5,000-square-foot lot. "We walked in, and we thought, 'It has everything we were looking for."

The existing two-story home, though, was not quite the style they wanted. "It's a very lovely Mediterranean-style house, but it had burnt orange walls, blonde wood floors and heavy drapery—and it was a bit formal for us," recounts Judy. "We wanted it to showcase a lot of our artwork, and we wanted the walls to be a lighter color. Stephen is a big







cook; we didn't feel like the existing layout of the kitchen was working."

Over the years the couple put their own stamp on the house they once shared with their two children (now grown), their cat, Gus, and chocolate Labrador retriever, Harlan, in several design phases. "We basically redid everything with the exception of the laundry room and a little sofa at the top of the landing on the stairs," says Stephen.

To combat the dark feel of the home, Judy chose a crisp white paint—Simply White by Benjamin Moore—for the common areas and Natural Linen by Benjamin Moore for the master bedroom. "I like color that's easy to transition out," she adds.

Judy selected a few pieces for the kitchen, master bedroom and living room from HomeGoods, Houzz, Pottery Barn and Frontgate and had some reupholstered in designer fabrics. "I like to add pops of color through curtains and pillows so it's easy to change."

For the kitchen redesign, the couple turned to contractor Tom Rochford and designer Josette Murphy, principal of About:Space, LLC in El Segundo, who was a referral from a friend. Josette was also later hired to help with the adjacent breakfast room and den, living room, and master bedroom and bathroom.

"The kitchen was dated and with very traditional styling and rather 1980s clipped corners and granite counters," says Josette of the kitchen lined with custom cabinets by Benjamin Gordon of Gordon Woodcraft; an island countertop custom-made in solid plank walnut; a Francis multicolored wool rug from Contempo Floor Coverings; and Sheldon swivel counter stools from Frontgate recovered in Gostwick Park by Zimmer + Rohde and treated with a laminate for easy cleanup.

"The layout didn't change that much, but we completely gutted it and wanted to lighten it all up," says Josette. "We distressed the island in an olive green color wash to look like a piece of furniture. The Omar blown-glass pendants by Currey & Company are mouth-blown and had this old Spanish vibe. They had some rustic, hand-painted Italian dishes that they wanted to display in the cabinets, and they wanted a place for easy access to cookbooks."

They also removed an unsightly existing blonde wood overhang and replaced it with beams, a perimeter soffit and new lighting. "We designed and stained the new wood ceiling beams to match the beams in the adjacent breakfast room so they looked original," she adds.

In the adjacent breakfast room, Josette used the couple's own dining table and added a burst of color with tangerine-hued slipcovers for the four chairs made from Magnolia Fabrics. "We also added an area rug to soften the space," she says. "The fabric was chosen to complement the island stools and the family room pillows and window coverings so that all three connected spaces had a similar feel."

In the den/family room area, Josette combined existing window coverings and a few of Judy's own orange-and-cream printed pillows atop a neutral sofa to dictate the color palette, along with custom red pillows with a cream pattern in Schumacher's Durance fabric in Bittersweet. "There's a lot of different palettes, but by staying in a tight color range they complement each other and create interest and harmony," she says of the pattern-on-pattern look. "Layering multiple patterns works best when you start with a more neutral 'ground' and keep the large elements visually quiet [like sectional, rugs, cabinets] so the eye has a place to rest too."

Upstairs in the master bedroom and bath, Josette—with the help of contractor Eric Friske—created the ultimate resort-like sanctuary. The master suite is awash in a textural cream and dark brown base with hints of pale indigo and butterscotch. The taupe headboard was



reupholstered in Overton fabric by Pindler & Pindler, while two Sunset Point nightstands by Hooker Furniture flank the bed.

"I'm not afraid to work with what the client already has and carry the client's personal history through," says Josette of using Judy and Stephen's own pieces, including a wingchair from HomeGoods. "If a client owns pieces they love and they work with the design direction, by all means I want to use them. It really adds to the personality and brings depth. There is nothing worse than buying everything new from the same resource."


"I love our master bedroom suite," says Judy. "It's very tranquil and elegant. We have custom cabinetry by Torben Boesgaard of Concepts In Wood who helped designed the bedroom and bathroom cabinets and master closet while Josette worked on the finishes."


The glamorous master bathroom features Faceted Panels wall mirrors by Brayden Studio; Utopia sconces by Kelly Wearstler for Visual Comfort; a freestanding White Sawyer tub by Americh set inside the shower stall, surrounded by hand-painted wainscot tile from Walker Zanger's Duquesa collection in Fatima pattern in Ambra color.

"The bathroom had very little storage and counter space," says

Josette. "We splurged on the pattern tile, but everything around it was
visually quiet and inexpensive. It was fun. I enjoyed that they had the
courage to do this."

Now the couple, who also spend time at their second home in Santa Barbara, enjoy cooking at home and entertaining with friends and family. "There's not just one place I like going to," adds Stephen. "I'm happy just going into each of the rooms."






A publication of southbay magazine

DESIGN SHOWCASES 2018

>> DESIGN SHOWCASE 2018











ABOUT:SPACE

JOSETTE MURPHY

305 Richmond Street El Segundo 310-726-0137 iosette@aboutspacestudios.com aboutspacestudios.com

DESCRIBE THE FEATURED PROJECT.

This Manhattan Beach Tree Section home, which is also highlighted in a feature article in this magazine, was remodeled and decorated of us earned a bachelor's degree in interior for a fun-loving couple who enjoys vibrant coldesign, with an emphasis on architectural and ors and patterns and isn't afraid to take risks.

For example, we had this crazy idea to demo the large tub deck in the master bathroom (a boxy hulk of a thing that they never used) and replace it with a sculptural freestanding tub installed within an open shower with no door; just a pair of pony walls with a glass panel on the showerhead side. The result is far more dramatic and unexpected and, come on y'all, what could be more sexy?! The fully remodeled bathroom also has lots of practical features such as plenty of storage, new windows and great lighting.

The kitchen was completely gutted and rebuilt, and we also updated cabinetry, finishes, furniture and window coverings in the master bedroom, living and family rooms. We tied the spaces together visually with the shared thread of the California Spanish vibe inspired by Santa Barbara, where our clients frequently visit.

FESSIONALS IN YOUR INDUSTRY?

Our understanding of construction goes beknow. That knowledge gives us confidence to try new solutions to spatial problems and insight into what is not going to work.

TELL US ABOUT YOUR TEAM.

My core design team is comprised of five professional designers, including myself. Each three-dimensional concepts.

WHAT WORD BEST DESCRIBES YOUR FIRM?

WHAT TRENDS DO YOU FIND APPEALING

Frankly, we aren't interested in what is trendy. because trends are fleeting and do not last. Instead we are passionately curious about what will make each of our clients happy when they walk in their front door. For each client, this is different. We deploy classic, timeless design principles to every project—principles like space, order and light and problem-solving. Those principles transcend trends and stand the test of time.

WHEN PEOPLE SEE A PROJECT OF YOURS, DO THEY RECOGNIZE IT AS YOURS?

A while ago a client said to me, "You know, Josette, I can tell when a project is yours—not WHAT SETS YOU APART FROM OTHER PRO- because it's a particular style or color story but because you know when to stop." That was such a wonderful compliment! When we yond what most interior designers/decorators design a home, restraint is very important. Our clients are going to live with our decisions for many, many years, and we want them to love those results for all those years.